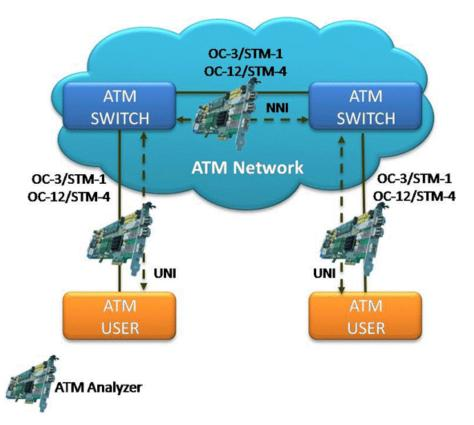
ATM Protocol Analyzer for LightSpeed1000 (Legacy Product)



Overview

GL's **ATM Analyzer** in **LightSpeed1000[™]** is used to analyze and decode AAL2 (CPS-SDU, SSSAR-SDU, and SSCS), AAL5 (CPCS), UNI, and others across U plane and C plane of UNI and NNI interfaces. The analyzer can also decode ATM frames constituting Classical IP over ATM, or CIP based networks, and traditional SS7 Stack (ISUP, SCCP, MAP, CAMEL(CAP) etc.) over ATM.

The ATM Analyzer can capture, decode, filter, and reassemble AAL-2 and AAL-5 frames in real-time, from within the ATM cells according to user defined VPI/VCI. The requirements are:

• Real-time ATM Analyzer (Pre-requisites: GL's LightSpeed1000[™] internal PCIe cards or USB external units, along with licenses and

Windows[®] Operating System)

• Offline ATM Analyzers (Pre-requisites: Hardware dongle Windows® Operating Systems)

For more details, refer ATM Protocol Analyzer for OC-3 / STM-1 & OC-12 / STM-4 webpage.



818 West Diamond Avenue - Third Floor, Gaithersburg, MD 20878, U.S.A (Web) <u>www.gl.com</u> - (V) +1-301-670-4784 (F) +1-301-670-9187 - (E-Mail) <u>info@gl.com</u>

Main Features

Display Features

- Displays Summary, Detail, Hex-dump, and Statistics Views
- Summary view displays Dev #, Frame #, VPI/VCI, PT (Payload Type), HEC, OSF, AAL Type, Frame Type, CID, LI, CPI, UUI, SSSAR CID, SSCS message type and more in a tabular format
- Detail View
 - Displays decodes of a user-selected frame from the summary view
 - Provides options to display or hide the required protocol layers
 - Contents of this view can also be copied to clipboard
 - Provides option to toggle detail view vertically or horizontally as feasible for the user
- Hex dump View displays the frame information in HEX and ASCII format, the contents of this view can also be copied to clipboard
- Statistics View displays statistics based on frame count, byte count, frames/sec, bytes/sec etc. for the entire capture data
- Any protocol field can be added to the summary view, filtering, and search features providing users more flexibility to monitor required protocol fields
- Call Detail View displays called/ calling number, released calls, call status, and more
- Option to combine data from multiple columns under one column

Supported Protocols

• UNI signaling protocols i.e. UNI 4.0, UNI 3.1 and UNI Q-293

Filtering and Search

• Advanced filtering and search based on any user selected protocol fields

Capturing Streams and Decoding Frames

- Streams may be captured on the selected ports
- Multiple streams of ATM traffic on various ports can be simultaneously decoded with different GUI instances
- Captures, decodes, filters, and reassembles AAL-2 and AAL-5 frames in real-time, from within the ATM cells according to user defined VPI/VCI
- Supports decoding of Classical IP over ATM, Multi-Protocol Over ATM, and SS7 signaling over ATM

Export Options

- Exports Summary View information to a comma delimited file for subsequent import into a database or spreadsheet
- Capability to export detailed decode information to an ASCII file

Remote Monitoring

• Remote monitoring capability using GL's Network Surveillance System

Additional Features

Ability to configure .ini file for PVC carrying UNI signaling messages to get the proper decoding options

🌑 GL Communications Inc.

Summary, Detail, and Hex dump Views

The analyzer displays Summary, Detail, and Hex dump in different panes. The Summary View displays Dev#, Frame#, Time, Length, Error, VPI/VCI, PT, HEC, OSF, AAL Type, Frame Type, CID, LI, CPI, UUI, SSSAR CID, and so on. User can select a frame in Summary View to analyze and decode each frame in the Detail View. The Hex dump View displays the frame information in HEX and ASCII format. The contents of detail and hex dump view can also be copied to clipboard. The Statistics View helps to study the performance and trends in the ATM network based on protocol fields and different parameters.

File View		atistics Database Co		and the second se	n lend	2221	cl n			. 1
		d 📲 📲 📲 🔤		W W, W, S	ET IF	*	z⊈ z₽	PDa 0	GoT	0
Dev	Frame#	TIME (Relative)	Len	Error VPI	VCI	PT	OSF	AAL Type	Frame Type	anna dh
/3	0	00:00:00.000000000	52	4	101	1		AAL2	CPS-Frame	
/3	1	00:00:00.000000000	50	4	101	1		AAL2	SSSAR-Frame	
/4	2	00:00:00.000001198	53	4	101	0	6	AAL2	ATM-Cell	
/4	3	00:00:00.000001198	52	4	101	0		AAL2	CPS-Frame	
4	4	00:00:00.000001198	50	4	101	0		AAL2	SSSAR-Frame	
/ 3	5	00:00:00.000002760	53	4	101	1	5	AAL2	ATM-Cell	
/ 3	6	00:00:00.000002760	52	4	101	1	L	AAL2	CPS-Frame	
1										
000 GF 000 VE 001 VC 003 P1		ATM Layer ===			= 101	(0000	0100) 10 0101)	
000 GF 000 VF 001 VC 003 P1 003 CI	C I I P S-Paket H	AAL2 Reassemb	ly (CPS-	-SDV) Layer	= 4 (= 101 = =	() .001	00000000(1)	0100		
000 GE 000 VE 001 VC 003 P1 003 CI CE 004 C	C I I P S-Paket H Channel Id	AAL2 Reassemb leader lentifier (CID)	ly (CPS-	-SDU) Layer	= 4 (= 101 = = = = 20	(.001 (0000 000 . (1) 0 (0)	0100 0 000001: =		
000 GE 000 VE 001 VC 003 P1 003 CI 003 CI CE 004 C 005 I 005 U	C I I P S-Paket H Channel I cength Ind	AAL2 Reassemb	ly (CPS-	-SDU) Layer	= 4 (= 101 = = = 20 = 001	(.001 (x14 000.	0000 000 . (1) 0 (0) . (8)	0100 0 000001: =	ÍO 0101)	
000 GE 000 VE 001 VC 003 P1 003 CI CE 004 C 005 I 005 U	C I I P S-Paket H Channel I cength Ind	AAL2 Reassemb leader lentifier (CID) licator (LI)	ly (CPS-	-SDU) Layer	= 4 (= 101 = = = 20 = 001	(.001 (x14 000.	0000 000 . (1) 0 (0) . (8)	0100 0 000001: =	ÍO 0101)	
000 GE 000 VE 001 VC 003 CI 003 CI 003 CI CE 004 C 005 I 005 U	C P P S-Paket H Channel Id Jength Ind Jser-to-Us	AAL2 Reassemb leader entifier (CID) icator (LI) er Indication	ly (CPS-	-SDU) Layer	= 4 (= 101 = = = 20 = 001	(.001 (x14 000.	0000 000 . (1) 0 (0) . (8)	0100 0 000001: =	ÍO 0101)	<u> </u>
000 GE 000 VF 001 VC 003 P1 003 CI CE 004 C 005 I 005 U	C P P PS-Paket H Channel Id Length Ind Iser-to-Us	AAL2 Reassemb leader lentifier (CID) licator (LI) er Indication Frame Data	1y (CPS- (UUI)	-SDU) Layer	= 4 (= 101 = = 20 = 001 = 29 +	() (x14 000. ()	0000 000 .(1) 0(0) .(8) 11	0100 0 000001: - .101	ÍO 0101)	Þ
000 GE 000 VE 001 VC 003 P1 003 CI 003 CI 003 CI 004 C 005 I 005 U	C P S-Paket H Channel Id Iser-to-Us p of the	AAL2 Reassemb leader lentifier (CID) licator (LI) er Indication Frame Data	UUI)	-SDU) Layer	= 4 (= 101 = = 20 = 001 = 29 +	(x14 000. (0000 000 .(1) 0(0) 11 11 #-1ÿÿ	0100 0 000001: - .101	ÍO 0101)	×
000 GE 000 VF 001 VC 003 P1 003 CI 003 CI 005 I 005 I 005 U 005 U 005 U 005 U	C P P S-Paket E Channel Id Jeer-to-Us Ser-to-Us F F FF FF F	AAL2 Reassemble ender entifier (CID) licator (LI) er Indication Frame Data	UUI)	-SDU) Layer FFF FF FF FFF FF FF	= 4 (= 101 = = 20 = 001 = 29 +	(x14 000. (0000 000 .(1) 0(0) 11 11 #-1ÿÿ	0100 0 000001: = 	ÍO 0101)	Ŀ
000 GE 000 VE 001 VC 003 P1 003 CI 003 CI 003 CI 004 C 005 I 005 U 005 U 005 U	P P P P P P P P P P P P P P P P P P P	AAL2 Reassemb leader lentifier (CID) licator (LI) er Indication Frame Data	UUI)	-SDU) Layer FFF FF FF FFF FF FF	= 4 (= 101 = = = 20 = 001 = 29 + ÿÿ	(x14 000. (0000 000 .(1) 0(0) 11 11 #-1ÿÿ	0100 0 000001: - .101	ÍO 0101)	×
000 GF 000 VF 001 VC 003 P1 003 CI 003 CI 004 CC 005 I 005 U 005 U 005 U 005 U	P P P P P P P P P P P P P P P P P P P	AAL2 Reassemble ender entifier (CID) licator (LI) er Indication Frame Data	UUI)	-SDU) Layer FFF FF FF FFF FF FF	= 4 (= 101 = = = 20 = 001 = 29 + ÿÿ	(x14 000. (@ R 99999	0000 000 .(1) 0(0) 11 11 #-1ÿÿ	0100 0 000001: = 	ÍO 0101)	<u>•</u>

Figure: Summary, Detail, and Hex dump Views



Real-time and Offline Analysis

Multiple ports can be selected in a single instance of the analyzer to capture frames simultaneously. ATM analyzer is capable of capturing & reassembling frames.

Users can capture and analyze UNI and NNI interfaces in real-time and record all or filtered traffic into a trace file. The recorded trace file can be transmitted using playback file application such as "**Rx Packets to File**" application for offline analysis, or exported to a comma-delimited file, or ASCII file.

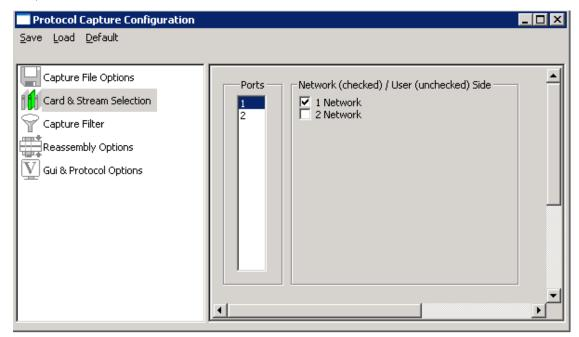


Figure: Stream / Interface Selection

Filtering and Search

Users can record all or filtered traffic into a trace file. Filter and search capabilities adds a powerful dimension to the ATM Analyzer. These features isolate required frames from all the captured frames in real-time, as well as offline. Users can specify custom VPI, VCI, and PT type values to filter frames during real-time capture. The frames can also be filtered after completion of capture based on Time Slot, Frame #, Time, Length, Error, VPI/VCI, PT (Payload Type), HEC, and more. Similarly, Search capability helps user to search for a particular frame based on specific search criteria.

	Performance	C Sort Time All Boa	rds	Filter Selection	q2931) 🔺	AAL Type Value	
apture Filters	(double click to modify)			🕀 🎨 Data Link 🖯 🏏 ATM		AAL2 AAL3 AAL5	
VPI	VCI	PT	GFC	- 0 VPI		AALO	
5		10					
				€ SSCS		Activate	Deactivate
			1			Activate	Deactivate
					Field	Activate Filter Value	Deactivate
				All Selected			
•[d 1 Modify		All Selected	Field	Filter Value	

Figure: Real-time and Offline Filter

🚳 GL Communications Inc.

Reassembly

Using reassembly option user can specify VPI /VCI value to reassemble using the segmentation and reassembly rules defined by the specified AAL type.

ture File Options	Explicit AA	L VPI/VCI specifications		
d & Stream Selection	AAL	VPI Ranges	VCI Rang	Delete All
ure Filter	AAL3,4	any	any	
	AAL2	any	any	Delete Sel
sembly Options	AAL2	any	any	
	AAL5	any	any	
Protocol Options	4		Þ	
	AAL2 AAL3,4 AAL5			

Figure: Reassembly Options

Save/Load All Configuration Settings

Protocol Configuration window provides a consolidated interface for all the important settings required in the analyzer. This includes various options such as protocol selection, startup options, stream/interface selection, filter/search criteria and so on. Any protocol field can be added to the summary view, filtering, and search features from this GUI providing the users more flexibility to monitor required protocol fields. All the configuration settings can be saved to a file and then loaded for future operations. Users may also just revert to the default settings using the default option.

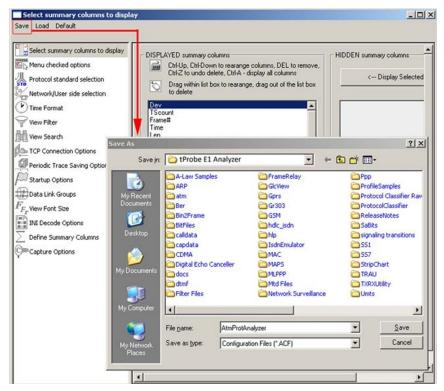


Figure: Save / Load Configuration

🌑 GL Communications Inc.

Call Detail Record and Statistics View

Important call specific parameters like Call ID, Call disposition, Call duration, VPI/VCI, Call type (point-to-point/point-to-multipoint and more) calculated based on UNI signaling messages are displayed in Call Detail Record view. Additionally, users are provided with the option to search a particular call detail record from the captured traces.

Various statistics can be obtained in Statistics View to study the performance and trend in the ATM network based on protocol fields and parameters.

	Fie	eld Names	1	- AAL Type	e			1			
💜 Layers			-	Use Ty	pe (single selection	n)					
E Phy			-	Total							
E V AT				Key							
	AAL Type			Field				_			
1 1 200	CLP			- Statisti	ic Type(s) (calculat	ted multiple	selec	tion			
	Frame Type	1		Frame		(ed) manph					
	GFC	000		Frame	Percent			-			
	Offset Field(USFJ		Byte C Byte P				-1			
1 1 20	Parity(P)			Toyler	ercent			-			
-N	Sequence N	lumber(SN	4) <u> </u>	Value	Cal						
	VCI			AAL1	364						
	VPI			AAL2							
1 0A	ML2 Reassemb	hu ines.s	ou	AAL3 AAL5							
E SS		by (cr 5-5		Pone o				_			
	L5 Reassemb	bly (CPCS-	PDU)	CG	umulative 📀 S	eparate					
😟 🌺 SS	COP	6.5	-		Mod Remov	- 1					
1			•	Add/N	Mod Hemov	e					
Selected	Statistic Infor	mation									
Layer	Field Na	ame (Use Type	Statis	tic Type	F	emove	Sel			
ATM	AAL Typ		Total		e Count		CINOTO				
						F	Remov	e All			
						_					
1						•	Appl	у			
ATM Pro	tocol Analy	No. of Concession, Name			ecords Configur						
ATM Pro	Capture St	tatistics (Database C	all Detail R	ecords _configur	e Help		c1 n			
ATM Pro	Capture St	tatistics (Database C	all Detail B	99 98 98, 98,	e Help	× .	and the second division of			
ATM Pro	Capture St	tatistics (Calistics (Calis	Database C Database C Mate (Relative)	all Detail R	Error VP	re Help str W	*	and the second division of	AAL Type	Frame Type	
ATM Pro	Capture St	tatistics (c= TIM 00:00:00	Database C 2 2 2 2 2 2 2 2 2 2 2 2 2 2 2 2 2 2 2	Len	Error VP	e Help str Fr VCI 101	1	and the second division of	AAL Type AAL2	CPS-Frame	
ATM Pro	Capture St Capture St Frame# 0 1	tatistics (Control Control C	Database C Database C Mate (Relative)	all Detail R	Error VP	re Help str W		and the second division of	AAL Type		
ATM Pro	Capture St Capture St Frame# 0 1	tatistics (TIM 00:00:00 00:00:00 00:00:00	Database C Catabase C Cataba	Len 50	Error VP	e Help str ¥ VCI 101 101	1	OSF	AAL Type AAL2 AAL2	CPS-Frame SSSAR-Frame	
ATM Pro	Capture St Frame# 0 1 2 3	tatistics	Database C Catabase C Cataba	Len 52 53	Error VPI 4 4	e Help str W 101 101 101 101	1 1 0	OSF	AAL Type AAL2 AAL2 AAL2 AAL2	CPS-Frame SSSAR-Frame ATM-Cell	GoT
ATM Pro	Capture St Frame# 0 1 2 3	tatistics	Database C Image: Constraint of the second se	Len 52 53 53 52	Error VPI 4 4 4 4	e Help	1 1 0 0	OSF	AAL Type AAL2 AAL2 AAL2 AAL2 AAL2	CPS-Frame SSSAR-Frame ATM-Cell CPS-Frame	
ATM Pro	Capture 1 Frame# 0 1 2 3 4	TIM 00:00:00 00:00:00 00:00:00 00:00:00 00:00:	Qatabase Q Q Q Q IE (Relative) Q 0.000000000 0.000000000 Q 0.000001198 0.000001198 Q 0.000001198 0.000001198 Q	Len 50 53 52 50	Error VPI 4 4 4 4	e Help X ¥ VCI 101 101 101 101 101 101	1 1 0 0	6	AAL Type AAL2 AAL2 AAL2 AAL2 AAL2	CPS-Frame SSSAR-Frame ATM-Cell CPS-Frame	
ATM Pro	Capture 2 Frame# 0 1 2 3 4 TScount= te Data	atistics (TIM 00:00:00 00:00	Qatabase Q Image: Constraint of the second se	al Detai B Len 52 50 53 52 50 00 : 00 :	Error VPI	e Help X ¥ VCI 101 101 101 101 101 101	1 1 0 0	6	AAL Type AAL2 AAL2 AAL2 AAL2 AAL2	CPS-Frame SSSAR-Frame ATM-Cell CPS-Frame	
ATM Pro	Capture 24 Frame# 0 1 2 3 4 TScount= te Data	atistics (TIM 00:00:00 00:00	Qatabase Q Image: Constraint of the second se	al Detai B Len 52 50 53 52 50 00 : 00 :	Error VPI	e Help	1 0 0	0SF 6	AAL Type AAL2 AAL2 AAL2 AAL2 AAL2 AAL2 AAL2 AAL	CPS-Frame SSSAR-Frame ATM-Cell CPS-Frame	
ATM Pro	Capture 20 Frame# 0 1 2 3 4 TScount= e Data	atistics (TIM 00:00:00 00:00	Qatabase Q Image: Constraint of the second se	al Detai B Len 52 50 53 52 50 00 : 00 :	Error VPI	e Help sr rr VCI 101 101 101 101 101 000 OK I = 0000 = 4 (1 0 0 0 .en=5	0SF 6 52 . (0) 0000	AAL Type AAL2 AAL2	CPS-Frame SSSAR-Frame ATM-Cell CPS-Frame SSSAR-Frame	GoT
ATM Pro	Capture 20 Frame# 0 1 2 3 4 TScount= e Data	atistics (TIM 00:00:00 00:00	Qatabase Q Image: Constraint of the second se	al Detai B Len 52 50 53 52 50 00 : 00 :	Error VPI	e Help	1 0 0 0 0 0 0 0 0 0 0 0 0 0 0 0 0 0 0 0	0SF 6 2 . (0) 0000 . 000	AAL Type AAL2 AAL2 AAL2 AAL2 AAL2 AAL2 AAL2 AAL	CPS-Frame SSSAR-Frame ATM-Cell CPS-Frame SSSAR-Frame	GoT
ATM Pro	Capture St Frame# 0 1 2 3 4 TScount= e Data	atistics (TIM 00:00:00 00:00	Qatabase Q Image: Constraint of the second se	al Detai B Len 52 50 53 52 50 00 : 00 :	Error VPI	e Help	1 0 0 0 0 0 0 0 0 0 0 0 0 0 0 0 0 0 0 0	0SF 6 52 . (0) 0000	AAL Type AAL2 AAL2 AAL2 AAL2 AAL2 AAL2 AAL2 AAL	CPS-Frame SSSAR-Frame ATM-Cell CPS-Frame SSSAR-Frame	GoT
ATM Pro ile Yew Dev 3 4 4 4 4 4 4 4 4 000 GFC 000 VPI 001 VCI 003 PT	Capture St Frame# 0 1 2 3 4 TScount= e Data	atistics (TIM 00:00:00 00:00	Qatabase Q Image: Constraint of the second se	al Detai B Len 52 50 53 52 50 00 : 00 :	Error VPI	e Help	1 0 0 0 0 0 0 0 0 0 0 0 0 0 0 0 0 0 0 0	0SF 6 2 . (0) 0000 . 000	AAL Type AAL2 AAL2 AAL2 AAL2 AAL2 AAL2 AAL2 AAL	CPS-Frame SSSAR-Frame ATM-Cell CPS-Frame SSSAR-Frame	GoT
ATM Pro	Capture St Frame# 0 1 2 3 4 TScount= e Data	atistics 1 TIM 00:00:00 00:00	Qatabase C 2 2 2 4E (Relative) 000000000 0.00000000 0.000001198 0.000001198 0.000001198 ame=0 at Layer ==	al Detai B Len 52 50 53 52 50 00 : 00 :	Error VPI	e Help	1 0 0 0 0 0 0 0 0 0 0 0 0 0 0 0 0	0SF 6 . (0) 0000 . 000 . (1)	AAL Type AAL2 AAL2 AAL2 AAL2 AAL2 AAL2 AAL2 AAL	CPS-Frame SSSAR-Frame ATM-Cell CPS-Frame SSSAR-Frame	GoT
ATM Pro ile Yew Dev 3 4 4 4 4 4 4 4 4 6 1000 GFC 000 VPI 001 VCI 001	Capture St Frame# 0 1 2 3 4 TScount= e Data	Extistics 1 TIM 00:00:00 00:00 0	Data Data Data	Call Detail B	Error VPI	e Help sr r vci 101 101 101 101 101 101 101 00 OK I = 000 = 4 (= 101 =	1 0 0 0 0 0 0 0 0 0 0 0 0 0 0 0 0 0 0 0	0SF 6 . (0) 0000 . 000 . (1)	AAL Type AAL2 AAL2 AAL2 AAL2 AAL2 AAL2 AAL2 AAL	CPS-Frame SSSAR-Frame ATM-Cell CPS-Frame SSSAR-Frame	GoT
ATM Pro le View	Capture St Frame# 0 1 2 3 4 TScount= e Data	Catistics (Tile 00:00:00 00:00 0	Qatabase C 2 2 2 4E (Relative) 000000000 0.000001198 0.000001198 0.000001198 0.000001198 0.000001198 0.000001198 0.000001198 0.000001198 0.000001198 0.000001198 0.000001198 0.000001198 0.000001198 0.000001198 0.000000000 0.0000000000 0.000000000	Eal Detail B	Error VPI 4 4 4 4 4 4 4 4 4 5 5 5 7 7 7 7 7 7 7 7	e Help sr r vci 101 101 101 101 101 101 101 101	1 0 0 0 0 0 0 0 0 0 0 0 0 0 0 0 0 0 0 0	0SF 6 . (0) 0000 . 000 . 000 . (1) . (1)	AAL Type AAL2 AAL2 AAL2 AAL2 AAL2 AAL2 AAL2 AAL	CPS-Frame SSSAR-Frame ATM-Cell CPS-Frame SSSAR-Frame	GoT
ATM Pro ile Yew Dev 3 4 4 4 4 4 4 4 4 4 6 1 1 1 1 1 1 1 1 1 1 1 1 1	Capture St Frame# 0 1 2 3 4 TScount= e Data 5 5 2 14 2 FFF FF FF FF	Control Contro	Data Data Data Data Data	Call Detail B	Error VPI	e Help	1 1 0 0 0 0 0 0 0 0 0 0 0 0 0	0000 . (0) . (0) . (1) . (AAL Type AAL2 AAL2 AAL2 AAL2 AAL2 AAL2 AAL2 AAL	CPS-Frame SSSAR-Frame ATM-Cell CPS-Frame SSSAR-Frame	GoT
ATM Pro	Capture St Frame# 0 1 2 3 4 TScount= e Data 5 5 2 14 2 FFF FF FF FF	Control Contro	Data Data Data Data Data	Call Detail B	Error VPP 4 4 4 4 4 4 4 4 5 00.00000000000000000000000000000000	e Help	1 1 0 0 0 0 0 0 0 0 0 0 0 0 0	0000 . (0) . (0) . (1) . (AAL Type AAL2 AAL2 AAL2 AAL2 AAL2 AAL2 AAL2 AAL	CPS-Frame SSSAR-Frame ATM-Cell CPS-Frame SSSAR-Frame	GoT
ATM Pro je yew Dev 3 4 4 4 4 4 4 4 4 6 000 GFC 000 VPI 001 VCI 000 VPI 001 VCI 000 VFF FFF FF FF FF F FF FF F FF FF	Capture St Frame# 0 1 2 3 4 TScount= e Data 5 5 2 14 2 FFF FF FF FF	Control Contro	Data Data Data Data Data	Call Detail B	Error VPP 4 4 4 4 4 4 4 4 5 00.00000000000000000000000000000000	e Help	1 1 0 0 0 0 0 0 0 0 0 0 0 0 0	0000 . (0) . (0) . (1) . (AAL Type AAL2 AAL2 AAL2 AAL2 AAL2 AAL2 AAL2 AAL	CPS-Frame SSSAR-Frame ATM-Cell CPS-Frame SSSAR-Frame	GoT
ATM Pro ile Yew Dev 3 4 4 4 4 4 4 4 4 4 6 1 1 1 1 1 1 1 1 1 1 1 1 1	Capture St Frame# 0 1 2 3 4 TScount= e Data 5 5 2 14 2 FFF FF FF FF	Control Contro	Data Data Data Data Data	Call Detail B	Error VPP 4 4 4 4 4 4 4 4 5 00.00000000000000000000000000000000	e Help	1 1 0 0 0 0 0 0 0 0 0 0 0 0 0	0000 . (0) . (0) . (1) . (AAL Type AAL2 AAL2 AAL2 AAL2 AAL2 AAL2 AAL2 AAL	CPS-Frame SSSAR-Frame ATM-Cell CPS-Frame SSSAR-Frame	GoT
ATM Pro je yew Dev 3 4 4 4 4 4 4 4 4 6 000 GFC 000 VPI 001 VCI 000 VPI 001 VCI 000 VFF FFF FF FF FF F FF FF F FF FF	Capture 28 Frame# 0 1 2 3 4 TScount= e Data 0 of the 52 14 2 FF FF F FF FF FF	Extistics 1 TIM 00:00:00 00:00 00	Data Data Data Data Data	Eal Detail B	Error VPP 4 4 4 4 4 4 4 4 5 00.00000000000000000000000000000000	e Help	1 1 0 0 0 0 0 0 0 0 0 0 0 0 0	0000 . (0) . (0) . (1) . (AAL Type AAL2 AAL2 AAL2 AAL2 AAL2 AAL2 AAL2 AAL	CPS-Frame SSSAR-Frame ATM-Cell CPS-Frame SSSAR-Frame	GoT
ATM Pro	Capture 28 Frame# 0 1 2 3 4 TScount= e Data 0 of the 52 14 2 FF FF F FF FF FF	Extistics (TIM 00:00:00 00:00 00	Data 2 45 (Felative) 000000000 000000000 00000000 000000	Eal Detail B	Error VPP 4 4 4 4 4 4 4 4 5 00.00000000000000000000000000000000	e Help	1 1 0 0 0 0 0 0 0 0 0 0 0 0 0	0000 . (0) . (0) . (1) . (AAL Type AAL2 AAL2 AAL2 AAL2 AAL2 AAL2 AAL2 AAL	CPS-Frame SSSAR-Frame ATM-Cell CPS-Frame SSSAR-Frame	GoT

Figure: Statistics and Call Detail Record View

GL Communications Inc.

Supported Protocols Standards and Specifications

Supported Protocols	Specification Used
ATM	ITU-T I.361
AAL	ITU-T I.363
SSSAR	ITU-T I.366.1
SSCS	ITU-T I.366.2
AAL2	Class B (ITU-T I.363.2)
AAL5	Class C & D (ITU-T I.363.5)
SSCOP	ITU-T Q.2110
UNI	Q.2931 & Q.2971
UNI31	ATM User-Network Interface Specification Version 3.1
UNI40	ATM User-Network Interface Specification Version 4.0
OAM	IM for ATM Version 1.1 AF-PHY-0086.001 March, 1999
MAC	IEEE 802.3
IP	RFC 791
IPv6	RFC 2460, RFC 2402, RFC 2406
ТСР	RFC 793
UDP	RFC 768
ICMP	RFC 792
ICMPv6	RFC 2463, 2461, 1885, 2894, 3122, 3810, 3775, 3971, 4286, 4066
Payload (Multiprotocol Encapsulation over AAL)	RFC2684
Classical IP and ARP over ATM	RFC 2225
MTP3b	ITU-T Q.2210
SSCF UNI	ITU-T Q.2130
SSCF NNI	ITU-T Q.2140
Border Gateway Protocol 4 (BGP-4)	RFC 1771, RFC 1997, RFC 2842, RFC 1965



Buyer's Guide

Item No	Product Description
<u>LTS204</u>	OC-3 / STM-1 ATM Protocol Analysis
<u>LTS304</u>	OC-12 / STM-4 ATM Protocol Analysis
Item No	Related Software
<u>LTS200</u>	OC-3 / STM-1 ATM Monitor, BERT, Tx/Rx Test, RAW
<u>LTS300</u>	OC-12 / STM-4 ATM Monitor, BERT, Tx/Rx Test, RAW
<u>LTS201</u>	OC-3 / STM-1 PoS Monitor, BERT, Tx/Rx Test, RAW
<u>LTS301</u>	OC-12 / STM-4 PoS Monitor, BERT, Tx/Rx Test, RAW
<u>LTS202</u>	OC-3 / STM-1 ATM and RAW Record / Playback
<u>LTS203</u>	OC-3 / STM-1 PoS and RAW Record / Playback
<u>LTS303</u>	OC-12 / STM-4 PoS and RAW Record / Playback
<u>LTS204</u>	OC-3 / STM-1 ATM Protocol Analysis
<u>LTS304</u>	OC-12 / STM-4 ATM Protocol Analysis
<u>LTS206</u>	OC-3 / STM-1 UMTS Protocol Analysis
<u>LTS306</u>	OC-12 / STM-4 UMTS Protocol Analysis



818 West Diamond Avenue - Third Floor, Gaithersburg, MD 20878, U.S.A (Web) <u>www.gl.com</u> - (V) +1-301-670-4784 (F) +1-301-670-9187 - (E-Mail) <u>info@gl.com</u>

Buyer's Guide (Contd.)

Item No	Related Hardware
<u>LTS100</u>	Lightspeed1000™ - Dual OC-3/12 STM-1/4 PCIe Card
<u>LTS105</u>	Lightspeed1000™ - Portable Dual OC-3/12 STM-1/4 USB Unit
LTS404	SFP, Single Mode
LTS405	SFP, Multimode
<u>SA019a</u>	1 Gbps / 10 Gbps Fiber Optic Cable, Single-Mode, Duplex LC to Duplex LC
<u>SA019b</u>	1 Gbps / 10 Gbps Fiber Optic Cable, Single-Mode, Duplex LC to Duplex SC
<u>SA019c</u>	1 Gbps / 10 Gbps Fiber Optic Cable, Multi-Mode, Duplex LC to Duplex LC
<u>SA019d</u>	1 Gbps / 10 Gbps Fiber Optic Cable, Multi-Mode, Duplex LC to Duplex SC
<u>SA019e</u>	40G / 100G Fiber Optic Cable, Multi-Mode
<u>SA019f</u>	40G / 100G Fiber Optic Cable, Single-Mode

<u>Note</u>: PCs which include GL hardware/software require Intel or AMD processors for compliance.

For more details, refer ATM Protocol Analyzer for OC-3 / STM-1 & OC-12 / STM-4 webpage.



818 West Diamond Avenue - Third Floor, Gaithersburg, MD 20878, U.S.A (Web) <u>www.gl.com</u> - (V) +1-301-670-4784 (F) +1-301-670-9187 - (E-Mail) <u>info@gl.com</u>